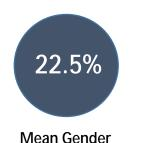
## University of Sussex Gender Pay Gap Report 2020

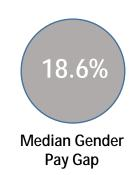


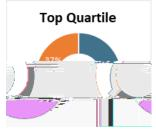
## **Summary**

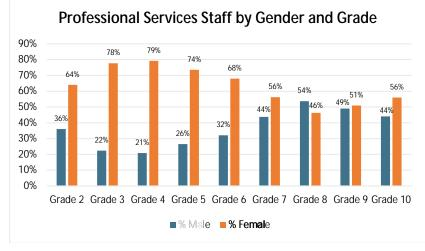
Our mean gender pay gap for 2020 remains unchanged at 22.5%. Our median gender pay gap has increased by 0.4% to 18.6%.



Pay Gap







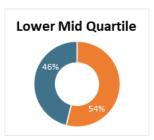
What causes our gender pay gap?

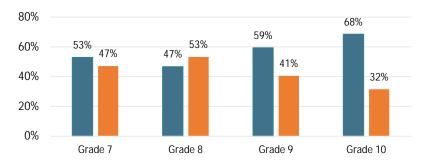
The key driver for our gender pay gap is the gender demographic of our workforce. Overall our workforce has more female than male staff and more academic than professional services staff. However 65% of men we employ are academics compared to 42% of women.

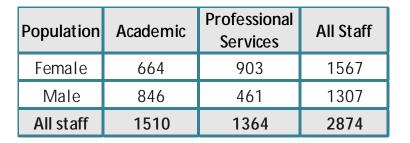
The under-representation of women in academic grades 9 and 10 is reflected in the under-representation of women in the highest pay quartile. The over-representation of women in professional services grades 1-6 is reflected in the over-representation of women in the bottom pay quartile.

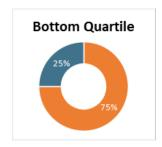












## Pay quartiles

Staff are ordered from highest to lowest paid based on the hourly pay rate used in the pay gap calculations. The data set is then divided equally into four.

## **University of Sussex**